

EXECUTIVE SUMMARY

Post-Harvest Practices for Enhancing Beef Tenderness



Post-Harvest Practices For Enhancing Beef Tenderness

Prepared for the National Cattlemen's Beef Association

-m-


By G.C. Smith, Ph.D., J.D. Tatum, Ph.D., K.E. Belk, Ph.D., and J.A. Scanga, Ph.D. Colorado State University



The components of "taste" that determine the "overall palatability" of beef (i.e., the satisfaction gained from eating beef) are flavor, juiciness and tenderness. Tenderness has been identified as the primary determinant^{60,108,125} of eating satisfaction among U.S. beef consumers, or equal to that of flavor⁹⁹.

Consumers realize that cuts from some areas of the carcass are inherently more tender than cuts from other areas, and are willing to pay more money for them. That is why-in supermarkets—there is a continuum of prices starting, for example, at \$3/lb for a chuck steak and progressively increasing for steaks from the bottom round, top round, top sirloin, ribeye and striploin to, for example, \$14/lb for a tenderloin steak. Some consumers are willing to pay a premium for one cut versus another when both are from the same area of the carcass, or when one cut is of "superior" tenderness79,107 or "guaranteed" tenderness^{11,78,91,125}. A single beef carcass can yield 294 steaks and roasts; if all cuts from that carcass are "tender" (or "tough"), approximately 542 consumers will be "delighted" (or "disappointed").


As an indication of its importance to those in all sectors of the U.S. beef industry, tenderness ranked 4th, 4th, 3rd and 9th among the Top Ten Beef Quality Challenges in the National Beef Quality Audits (NBQAs) in 1991, 1995, 2000 and 2005¹³⁰. In the International Beef Quality Audit -1994-96, the Number 2 "most important reason that foreign meat importers purchase U.S. beef," was "its exemplary tenderness and flavor." And, included in "Industry Goals to Stay on Track" in NBQA-2005¹³⁰ is "consider tenderness in genetic and management decisions." Economic analyses demonstrate that a 10% increase in tenderness of beef produced in the U.S. would add \$150 million to \$170 million, annually, to the income of the U.S. beef industry^{107,115}.

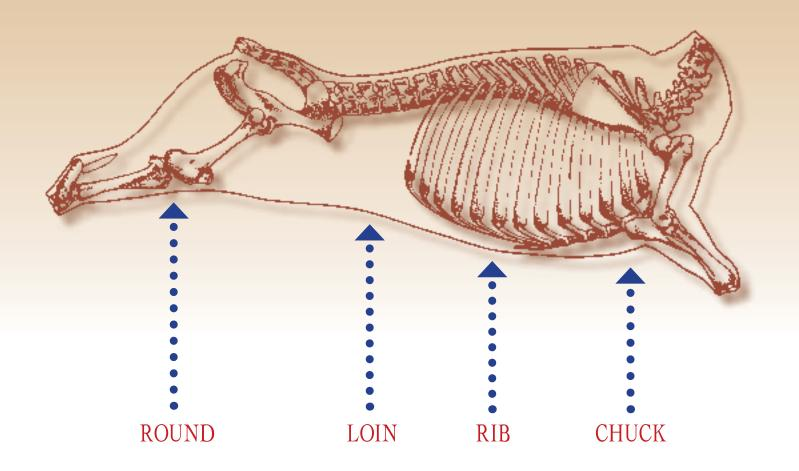


THE STRUCTURE OF MUSCLE

Muscle fibers (comprised largely of myofibrillar proteins), muscle bundles and whole muscles are surrounded by connective tissues (comprised of collagen, elastin and reticulin fibers, in a watery fluid) called endomysium, perimysium and epimysium. These tissues collectivize the activity of the contractile units (i.e., sarcomeres) in the myofibrils of the muscle fibers. The individual unit of a myofibril that allows the muscle (in the living animal) to contract and relax is the "sarcomere." If the sarcomeres in a muscle are long (because they are fixed in that position during rigor mortis) when a bite of cooked muscle is eaten, it will be tender, while if those sarcomeres are short, the bite will be tough.

Cooking meat makes connective tissue more tender by converting collagen to gelatin, but cooking also coagulates (and makes less tender) the myofibrillar proteins. Both effects depend on time and temperature. Time is more important for the softening of collagen, while temperature is more critical for toughening of the myofibrillar proteins. Beef longissimus muscle is tender and biceps femoris muscle is tough when both are broiled (dry-heat cookery; high temperature, short time) to 61°C but the converse is true if both muscles are braised (moist-heat cooking; low temperature, long time, steam generation) to 100°C⁷³. As beef is heated during cooking, it undergoes a marked decrease in tenderness at 58°C due to the collagen shrinkage reaction, while the muscle fibers begin to shorten at 61°C to 68°C and begin to toughen because of the loss of water and the coagulation of muscle fiber proteins^{53,80,111}.






How is Tenderness Measured?

The tenderness of cooked beef is measured by mechanically shearing it (shear force value, SFV) or by having people eat it (sensory panel tenderness rating, SPTR). Although its tenderness is an imperfect predictor of the tenderness of some of the other muscles in the carcass, the ribeye muscle (longissimus) at the 12th/13th rib is used to characterize the relative tenderness of all the muscles in a specific beef carcass. "Threshold values" for relating specific scores for SPTRs, or amounts (in lb or kg) of SFV, to consumer acceptability have been identified for use in categorizing carcasses, cuts or muscles as "tender," "intermediate" or "tough." Tenderness of cooked beef muscle is determined by amounts of connective tissue left unsolubilized after cooking (gristle), amounts of intramuscular moisture and marbling-fat remaining after cooking, and the structural integrity of the sarcomeres, myofibrils and muscle fibers at the time of consumption.

DIFFERENCES IN TENDERNESS AMONG MUSCLES

The comparative tenderness of individual muscles (e.g., tenderloin vs. top round) differs substantially, depending most upon their amounts of connective tissue (predominantly related to what that muscle does in the live animal), the extent of muscle fiber or sarcomere shortening that has occurred during rigor mortis (i.e. "death stiffening"), the period/conditions of postmortem storage and the method used to cook them. Beef from older animals is less tender than that from younger animals, largely due to the higher quantity and different composition (i.e., greater amounts of collagen crosslinking and, perhaps, of elastin) of its connective tissue. The beef industry has capitalized on identification of "beef value cuts" and is better able to direct certain muscles, rather than primal or subprimal cuts, to specific end-uses and markets through an improved understanding of the tenderness of individual muscles.



Post-Harvest Practices For Enhancing Beef Tenderness

Such practices include:

_m__

- 1. Slower Chilling of Carcasses
- 2. Infusion of Substances into Carcasses Immediately after Blood Removal
- 3. Electrical Stimulation of Carcasses
- 4. Change in Carcass Suspension
- 5. Severance of the Skeleton
- 6. Delayed Chilling
- 7. Very Fast Chilling
- 8. Sorting of Carcasses by Use of Physical Characteristics
- 9. Sorting of Carcasses by Use of Instrument Assessments
- 10. Postmortem Aging
- 11. Mechanical Tenderization
- 12. Marination or Injection with Organic Acids, Salt, Phosphates, Calcium Chloride and/or Ammonium Hydroxide
- 13. Use of Fungal, Bacterial or Tropical– Plant Enzymes
- 14. High Pressure Processing
- 15. Palatability Assurance Critical Control Point (PACCP) Systems



Following are descriptions of each of the postharvest practices that have been proposed for use in enhancing beef tenderness.

SLOWER CHILLING OF CARCASSES — Many packers have converted from 24-hour chill cycles to 36to 48-hour chill cycles in the past 10 years. The percent acceptability in tenderness has been shown to be 20% higher for ribeye and striploin steaks, 40% higher for clod Flat Iron steaks and 10% higher for top round steaks when carcasses are chilled at a slower rate¹.

Rigor mortis has long been associated with physical changes in muscle and, thus, with variability in beef tenderness⁹⁴. A "cold-shortening" phenomenon which accompanies or precedes rigor onset causes appreciable contraction of sarcomeres (and concomitant toughening of muscle fibers), depending upon the temperature of the cold air moving across the surfaces of muscle, the thickness of fat over and around individual areas of the muscle, and skeletal attachments (constraints) on the muscle^{76,83}.

Chilling parameters that minimize cold-shortening are of greatest importance in determining the ultimate quality and palatability of beef. Minimizing cold-shortening can best be accomplished by ensuring that muscle temperatures are not below 10°C before muscle pH reaches 6.2, during the 24- to 48-hour chill cycle¹¹⁷.

INFUSION OF SUBSTANCES INTO CARCASSES IMMEDIATELY AFTER BLOOD REMOVAL—

Called "post-exsanguination vascular infusion," three kinds of solutions have been investigated one containing only calcium chloride (hereafter called "Calcium Activated Tenderization"), a second comprised of dextrose, maltose, glycerin and polyphosphates (hereafter called "Glycolytic Rate Enhancement") and a third containing saccharides, sodium chloride, phosphates, vitamins C and/or E (hereafter called "Rinse & ChillTM"). Early studies of Calcium Activated Tenderization were predicated on the fact that because the enzyme m-calpain does not decline during postmortem storage of carcasses or cuts, it could be activated, postmortem, by calcium chloride, which would tenderize the muscles⁶⁹. Research demonstrated that Calcium Activated Tenderization improved tenderness in some trials^{69,167,169} but could induce bitter and metallic off-flavors⁹⁷. Because numerous subsequent studies confirmed that Calcium Activated Tenderization caused off-flavors in beef, it has not been used in commercial practice.

In previous studies, Glycolytic Rate Enhancement improved beef tenderness³⁶ but addition of calcium chloride to the process resulted in lamb meat quality problems (toughness and inferior muscle quality)^{35,37} causing the researchers to not recommend its adoption by the meat industry. Rinse & ChillTM has been more thoroughly studied than has Glycolytic Rate Enhancement and apparently has no effect on the tenderness of beef^{27,177,178}. Post-exsanguination vascular infusion does not appear to be efficacious for improving the tenderness of beef.

ELECTRICAL STIMULATION (ES) OF CARCASSES – Early studies^{88,89,116,118,120} revealed that beef muscles will be more tender if the carcass – during the harvesting process — is subjected to electrically induced contraction/relaxation cycles (12 or so, induced by about 450 volts of AC, at about 2 amps). High-voltage ES changes the rate of postmortem pH decline in muscle, creates tears and fissures in muscle fibers, speeds up activities of both cathepsins and calpains, and expends energy, thereby lessening sarcomere shortening occasioned by development of rigor mortis. Research study summaries^{134,145} revealed that use of electrical stimulation increased SPTRs by 20 to 26% and decreased SFVs by 22 to 23%.

Electrical stimulation is used quite widely in the U.S. and globally. Some U.S. plants focus upon tenderization of the middle meats while preventing severe contraction of muscles in the round and chuck (to lessen purge loss during subsequent vacuum-packaged storage) using protocols identified first for Swift & Company^{113,114}.

Two recent studies of ES have verified the tenderization effect of ES even at low voltage⁷⁴. The studies show that tenderization is due to prevention of excessive muscle shortening during rigor development (minimizing sarcomere shortening), enhanced proteolysis by release of calcium ions at a higher carcass (and muscle) temperature, and physical disruption of the structure of the muscle fiber⁶².

CHANGE IN CARCASS SUSPENSION - The original study of muscles from horizontally placed versus vertically suspended carcass sides demonstrated that when muscles shortened there were corresponding decreases in sarcomere length, increases in muscle fiber diameter and decreases in tenderness⁵². This led to the development of a procedure for carcass suspension from the obturator foramen of the pelvis (i.e., Tenderstretch)⁵⁷. Tenderstretch suspension of carcasses improves the tenderness of muscles of the round because the hind-shanks pull downward, preventing those muscles from shortening (as done in standard Achilles-tendon suspension) and improves the tenderness of the longissimus muscle because the forequarter pulls down, straightening and stretching the spine and keeping that muscle from shortening¹⁰². Early studies^{54,55,56}, and a more recent study⁶⁴, demonstrate that Tenderstretch suspension increases the tenderness of the longissimus muscle by 24 to 25%.

Use of Tenderstretch suspension changes carcass conformation making commercial handling more difficult, but a novel cutting procedure for preparing supermarket cuts results in a 2.6% yield advantage for Tenderstretch versus conventionally suspended carcasses¹⁰². Pelvic suspension is not practiced in U.S. beef packing plants but is widely used in Australia and the UK, and is also used commercially in Sweden and Norway.

SEVERANCE OF THE SKELETON — Severance of the vertebral column in five locations and of the *ligamentum nuchae* of beef carcasses prior to chilling can increase carcass and sarcomere lengths and improve the tenderness of the *longissimus* muscle¹⁴⁰. Later, the "Tendercut" process was developed to improve the tenderness of beef round and loin muscles by making a prerigor cut through the 12th thoracic vertebra and associated connective tissues²² and severing the shaft of the ischium, the 4th/5th sacral vertebrae and the connective tissue at the round/loin juncture¹⁶⁰. Subsequent studies of various combinations of severance protocols have produced inconsistent tenderization results with regard to round vs. loin muscles, SPTRs vs. SFVs, and zones along the length of the *longissimus* muscle^{5,77,127,159}. Nevertheless, Cargill Meat Solutions uses Tendercut, along with carcass electrical stimulation, as a part of its patented "Snip & Shock" process²⁹.

DELAYED CHILLING - An early study¹⁴⁰ demonstrated that chilling carcasses at 16°C for the initial 16 to 20 hours postmortem, respectively, decreased SFVs by 48 and 32% and increased SPTRs by 40 and 28%. Subsequent studies of delayed chilling of beef carcasses have demonstrated improvements in tenderness^{39,54,84,105,106,136,137,170} of about 7 to 30%. Muscles become more tender when chilling is delayed because of decreased sarcomere shortening and increased proteolysis^{39,105,170}. If performed incorrectly, delayed chilling can result in "heat shortening" which toughens muscles¹⁴¹. Delayed chilling is not practiced commercially in the U.S. because bacteria can proliferate on carcass surfaces under such conditions and -if human pathogens were present—could produce a distinct health threat.

VERY FAST CHILLING — There are studies that suggest that a combination of proteolysis and crust freezing can produce tender beef^{15,66}. One such study¹⁵ demonstrated that beef sides chilled at -70°C for 5 hours, at 16°C for 4 hours, and at 1°C for 15 hours (rapid chill), compared to sides chilled at -70°C for 24 hours (conventional chill), produced loin steaks with longer sarcomeres, lower SFVs and higher SPTRs. Subsequent research showed that "very fast chilling" (VFC), the attainment of -1°C in the deep musculature within about 5 hours postmortem, can improve tenderness^{2,3} but another study disagreed¹⁵⁵.

Canadian researchers have combined the use of electrical stimulation with blast chilling in attempts

to accomplish rapid carcass chilling without coldshortening and resulting meat toughening. One study compared blast chilling (at -20°C, or at -35°C) to achieve -1°C deep muscle temperatures at 5 hours postmortem, with conventional chilling (at 2°C for 24 hours). After 6 days of aging, steaks from blast-chilled sides were more tender but the difference disappeared by 21 days postmortem, causing the researchers to identify the advantage of blast chilling as "a reduction in the aging time necessary to achieve an acceptable product²."

Sorting of Carcasses by use of Physical

CHARACTERISTICS — There are 63 branded-beef programs that are "Certified" by the USDA and more than 100 company-brand programs that are not. Most of those brands use constraints based on live animal and/or carcass traits. Physical characteristics that are related to the genetics of the animal and/or to the environment to which the animal is exposed, and that help determine the relative tenderness of cooked beef are:

- biological types of animals^{23,26,128,144}
- physiological maturity of carcasses^{10,133}
- amount of marbling in muscles of carcasses^{41,109,132,166}
- USDA Quality Grade^{107,109,131}
- external fat thickness on carcasses^{30,65,75,152}
- muscle pH and color^{65,172,173}
- gender^{21,70,144}.

In general, a carcass is more likely to produce tender beef if it:

- is from an animal of British, and not from Brahman, breeding
- is less mature physiologically
- has more marbling in its muscles
- qualifies for a higher USDA Quality Grade
- has a thicker covering of external (subcutaneous) fat
- has muscles of pH <5.8 and of lighter color
- if it comes from a steer or heifer rather than a bullock.

Use of combinations of carcass-trait constraints can segregate carcasses into groups which have higher probabilities of producing tender beef. SORTING OF CARCASSES BY USE OF INSTRUMENT ASSESSMENTS — Instruments can be used to sort carcasses according to categories of physicalappearance traits (e.g., muscle color, marbling score, external fat thickness) or in attempts to predict cooked-beef tenderness. Two image-based instruments are approved to determine marbling score for use in the evaluation of Official USDA Quality Grades for Carcass Beef (www.ams.usda. gov/log/lo-st.htm). A number of probe devices have demonstrated limited ability to predict beef tenderness^{6,59,146} and a system was designed to remove, cook and shear a longissimus steak from carcasses in the chill cooler¹²⁶ but none of these invasive protocols has been adopted commercially.

Muscle color characteristics, measured with a Minolta Chromameter (Minolta Corporation, Ramsey, N.J.), were successfully used to sort carcasses into groups with different percentages of "tough" steaks¹⁷³. The Hunter/ CSU BeefCAMTM uses video image analysis to measure the color of muscle and fat in the longissimus to sort beef carcasses into expected tenderness groups⁷. It was able to identify sub-populations of carcasses with "tender" steaks in seven trials^{18,19,47,157,174,175,176} but not in one trial¹⁶⁵. Studies of near-infrared, alone or in combination with visible, reflectance spectra, have shown promise in three trials^{101,103,124}, but not in one trial¹⁵⁶, for predicting tenderness of beef from measurements on the longissimus muscle. Sorting of carcasses by use of instrument assessments is at the least - helpful in identifying carcasses with *longissimus* muscle colors indicative of greater probability of toughness. Other instruments are in early stages of development⁴⁵.

POSTMORTEM AGING — Individual muscles respond differently, in extent of tenderization improvement, to postmortem aging periods because of differences in rate and extent of pH decline and in activity of calpains⁶³ and thus in the extent of proteolytic degradation^{110,154}. Beef can be "wet-aged" (held for periods of time in vacuum packages) or "dryaged" (held for periods of time with no protection or package) to allow more complete degradation of myofibrils via loss of integrity of sarcomeres at the Z-lines). One study¹⁰⁴ demonstrated that dry aging improved tenderness more than did wet aging, while another study¹⁶³ found no difference in tenderization between the two methods.

Numerous studies have been conducted to identify suggested postmortem aging times for specific primal cuts or muscles^{16,32,46,90,138,164}. One study¹⁶ demonstrated that beef from the USDA Upper Two-Thirds Choice grade does not need to be aged beyond 7 days while beef from the USDA Select grade should be aged at least 14 days. Another study⁴⁶ concluded that muscle-to-muscle tenderness differences depend on USDA Quality Grade and aging time, and that — in general — SFVs of muscles from the Upper Two-Thirds Choice carcasses decreased more rapidly from the 2nd to the 10th days of postmortem aging than did corresponding muscles from USDA Select carcasses. To achieve maximum aging response, all 17 muscles studied required 20 or more days if from USDA Select carcasses while 10 of those 17 muscles required 18 or fewer days if from USDA Upper Two-Thirds Choice carcasses⁴⁶.

11

MECHANICAL TENDERIZATION - Passing beef primal/subprimal cuts through machines that have reciprocating banks/rows of very sharp blades or needles is an effective means for disrupting the structural integrity of myofibrils, muscle fibers and muscle bundles, of severing fibrils of collagen, reticulin and elastin and, thereby, increasing tenderness of muscles. At least some of the blade/needle tenderization effect from a sensory standpoint is from reductions in the amount of perceptible connective tissue^{50,135}. A significant portion of U.S. foodservice beef has been blade/needle tenderized. Middle meats are usually passed through blade/needle tenderizers one or two times while round cuts may be blade/ needle tenderized two to eight times⁴³.

Research demonstrates that blade/needle tenderization:

- consistently decreases SFVs^{24,153}
- further reduces SFVs with successive passes through the machine^{119,123,135}

- will not (even with two passes) make Select striploins as tender as are those from Choice or Certified Angus Beef striploins⁴²
- may^{25,44,50}, or may not^{119,122,123,135,153} increase drip loss and/or cooking loss.

There have been recent concerns about blade/needle tenderization taking *E. coli* O157:H7 into the interior of cuts allowing it to survive cooking, but research⁵¹ demonstrated that the risk is minimal and that there are "Good Practices" for mitigating that risk.

MARINATION OR INJECTION WITH ORGANIC ACIDS, SALT, PHOSPHATES, CALCIUM CHLORIDE AND/OR AMMONIUM HYDROXIDE — Several processes use marination, infusion or injection of chemical ingredients for purposes of improving real or apparent beef tenderness. The processes work because acetic acid and sodium chloride weaken the sac (i.e., sarcolemma) that surrounds the muscle fiber. Sodium chloride itself has a tenderizing action on meat; phosphates enhance water-holding capacity of muscle; phosphates and ammonium hydroxide raise the pH of muscle; and the calcium ions in calcium chloride activate the calpain enzymes that degrade muscle proteins during postmortem aging.

Organic acids have been shown to increase beef tenderness^{8,17}. Salt alone^{121,162}, but especially salt plus phosphates^{4,72,85,121,149,158}, are very effective tenderizers and have been used commercially to "enhance" beef cuts. Calcium chloride improves tenderness^{12,28,168,169} yet has caused bitter and/or metallic off-flavors in some studies^{35,97,121,168} but not in others^{20,71,92}. Solutions containing ammonium hydroxide have recently been demonstrated as effective in tenderizing beef^{54,48,49,171}.

Use OF FUNGAL, BACTERIAL OR TROPICAL PLANT ENZYMES — Enzymes of fungal or bacterial origin (e.g., fungal amylase, protease 15) confine their action to muscle fiber protein while those from tropical plants (e.g., papain, bromelin, ficin) contain both colleagenase and elastase. Any of these enzyme preparations can tenderize meat, provided the right amount of it can penetrate evenly into the meat tissue ¹⁶². Beef can be tenderized by marinating or injecting it with solutions of papain^{67,86,87,112,161,162}, bromelin^{67,161,162} or ficin^{67,95,161,162}. Papain in solution can be administered to live cattle and beef from treated animals will be tenderized^{61,139}. Bacterial collagenases, for degrading connective tissue in meat, have shown limited usefulness^{9,40} and have not been used commercially for tenderizing beef.

Native forms of collagen, reticulin and elastin, resist attack by proteolytic enzymes of fruit/vegetable origin but, when altered by cooking, are readily susceptible to their action. The tropical plant enzymes (papain, bromelin, ficin — from papaya, pineapple and fig sources) do not reach their optimum temperature of activity until the range of 70 to 85°C is attained⁷³ during cooking. Unless conditions (time/temperature) are carefully controlled, the tropical plant enzymes go too far, over-tenderizing and making the beef mushy and oddly flavored. As a result, those enzymes are not widely used to improve beef tenderness by either the supermarket or foodservice sectors in the U.S. beef industry.

HIGH PRESSURE PROCESSING – Research conducted in the early 1970s demonstrated that it was possible to tenderize beef by subjecting the muscles of freshly harvested animals to very high pressures (100 Mpa) for short periods of time (2 to 4 minutes) reducing SFVs for beef cuts by three- to four-fold^{81,82}. Others combined heat and high pressure processing to improve beef tenderness, and reported that such treatment was efficacious because of effects on myofibrillar proteins^{13,14} or on the sarcolemma⁶⁸.

Hydrodynamic pressure (HDP) wave technology uses an underwater detonation of explosives to generate a hydrodynamic shock wave pressure front as a means for tenderizing meat. HDP technology has been shown to improve the tenderness of beef by magnitudes of 30 to 80% and, the tougher the piece of meat, the greater the magnitude of improvement¹⁴². Subsequent studies of the technology have demonstrated tenderness improvements of 14% to 72% for specific beef muscles^{31,145,179}. HDP technology will most likely be used to control spoilage microorganisms, foodborne pathogens and food allergens rather than for tenderization of beef.

PALATABILITY ASSURANCE CRITICAL CONTROL POINT (PACCP) SYSTEMS — The idea of using a PACCP System for improving beef palatability was first proposed during the Strategy Workshop for the NBQA — 1991⁹⁵ and was included as the first of the eleven elements of the National Beef Tenderness Plan⁹⁸. The PACCP approach was used to develop a breed association brand of beef⁵⁸, "Genetic Critical Control Points" for improving beef tenderness¹⁰⁰, a program for allowing *Bos indicus* cattle to qualify for a branded beef program^{128,129} and an "Eating Quality Assurance Scheme" in Australia³⁸.

More recent studies of the PACCP System include a model to reduce the incidence of beef palatability problems¹⁵¹, a Total Quality Management approach for improving beef tenderness¹⁵⁰, quality management practices to reduce the incidence of retail beef tenderness problems¹⁴⁸ and new approaches for improving tenderness, quality and consistency of beef¹⁴⁷. In one of those studies¹⁴⁸, a PACCP program is described that consists of:

- CCP1-Genetics (sire lines)
- CCP2—*Prebarvest Cattle Management* (age, castration, implants, time-on-feed, health, and a subcutaneous fat thickness target)
- CCP3—Early Postmortem Management (high voltage electrical simulation)
- CCP4—Late Postmortem Management (aging for 21 days).

Use of that program reduced nonconformance in tenderness from 1 in 4, to 1 in 8, for top sirloin and striploin steaks.



SUMMARY AND CONCLUSIONS

Of tenderness interventions that can be applied prior to or coincident with chilling of carcasses:

- postexsanguination vascular infusion cannot be recommended as a means for improving the tenderness of muscles in the beef carcass;
- electrical stimulation is already used in most fed-beef packing plants and, if applied appropriately, will improve the tenderness of some or most of the major muscles in the beef carcass;
- suspension of the beef carcass by the aitch bone greatly improves the tenderness of the major muscles in the rib, loin and round;
- severance of the skeleton has been shown to marginally improve the tenderness of some beef muscles (particularly those muscles or parts of muscle adjacent to sites of severance);
- chilling carcasses at higher-than-normal temperatures for a few hours immediately postmortem, and then at conventional temperatures, marginally increases tenderness but could increase growth of foodborne pathogens;
- chilling carcasses in a 48-hour, rather than 24-hour, cycle substantially increases percent acceptability in tenderness of beef muscles; and
- very fast chilling of beef carcasses is incompletely researched but does not appear to be useful for improvement of beef tenderness.

Of pre-chilling/chilling tenderness interventions that are effective, their efficacy may more often be the result of preventing toughness than from increasing tenderness.

Of practices which can be employed (beyond what is done in government grading) to categorize the tenderness of beef carcasses in the cooler:

 sorting of carcasses by use of physical characteristics (especially by identifying those with brighter muscle color, higher amounts of marbling within the chosen grade range, minimum hump height, more youthful skeleton) can be used to generate populations of products that are more tender; and

 sorting of carcasses by use of instrument assessments assures that physical-attribute constraints for quality-grade-factor determinants are more objectively monitored. Such assessments are at the least helpful in identifying carcasses with *longissinus* muscle colors indicative of greater probability of toughness.

Of practices that can be applied to primal/subprimal cuts of beef:

- postmortem aging, for appropriate periods of time and under appropriate storage conditions, greatly improves the tenderness of cuts/muscles that are low in connective tissue and helps improve the tenderness of cuts/muscles with high quantities of connective tissue;
- mechanical tenderization is widely utilized by foodservice operators and can be used by supermarket operators. With proper control of sanitation, it can be an important tool for tenderizing beef;
- marination or injection with organic acids, salt, phosphates and/or ammonium hydroxide—but not with calcium chloride—can be used to replace marbling in cuts of beef with insufficient amounts of intramuscular fat (as a means for protecting the palatability of the product if it is overcooked);
- tropical-plant enzymes, but less often those of fungal or bacterial origin, are used in marinades and are applied by direct contact by consumers (at home), by restaurateurs, and by some supermarket and foodservice operators but must be cautiously applied and carefully managed to assure a successful outcome; and
- high pressure processing greatly improves tenderness of beef, but logistic and cost concerns are such that its use will likely be limited to use on prepared and/ or processed products for which there are food safety concerns.

Of greatest importance to the future of the U.S. beef industry, with respect to providing consistently tender products to our domestic and international customers and consumers, will be widespread application of Palatability Assurance Critical Control Point (PACCP) systems in concert with government certification/verification/ validation programs or as essential elements of industry branding programs. Until arriving at that destination, the industry must continue to use the science and apply the technology that is described in this Review of Literature to do all that is possible to assure the tenderness of U.S. beef.

-m-



1 Aalhus, J. 2002. Carcass cooling, suspension and aging. Proc. Beef Palatability Enhancement Workshop (Calgary, Alberta, Canada). pp. 1-6.

- 2 Aalhus, J.L., W.M. Robertson, M.E.R. Dugan and D.R. Best. 2002. Very fast chilling of beef carcasses. Can. J. Anim. Sci. 82:59-67.
- 3 Aalhus, J.L., J.A.M. Janz, A.K.W. Tong, S.D.M. Jones and W.M. Robertson. 2001. The influence of chilling rate and fat cover on beef quality. Can. J. Anim. Sci. 81:321-330.
- 4 Baublits, R.T., F.W. Pohlman, A.H. Brown, Jr. and Z.B. Johnson. 2005. Effects of sodium chloride, phosphate type and concentration, and pump rate on beef *biceps femoris* quality and sensory characteristics. Meat Sci. 70:205-214.
- 5 Beaty, S.L., J.K. Apple, L.K. Rakes and D.L. Kreider. 1999. Early postmortem skeletal alteration effect on sarcomere length, myofibrillar fragmentation, and muscle tenderness of beef from light-weight Brangus heifers. J. Muscle Foods 10:67-78.
- 6 Belk, K.E., M.H. George, J.D. Tatum, G.G. Hilton, R.K. Miller, M. Koohmaraie, J.O. Reagan and G.C. Smith. 2001. Evaluation of the Tendertec beef grading instrument to predict the tenderness of steaks from beef carcasses. J. Anim. Sci. 79:688-697.
- 7 Belk, K.E., J.A. Scanga, A.M. Wyle, R.C. Cannell, D.M. Wulf, J.D. Tatum, J.O. Reagan and G.C. Smith. 2000. The use of video image analysis and instrumentation to predict beef palatability. Proc. Recipr. Meat Conf. 53:10-15.
- 8 Berge, P., P. Ertbjerg, L.M. Larsen, T. Astruc, X. Vignon and A.J. Moller. 2001. Tenderization of beef by lactic acid injected at different times post mortem. Meat Sci. 57:347-357.
- 9 Berry, L. and C.A. Shuttleworth. 1988. Bacterial collagenase and collagen identification. Connect. Tissue Res. 17:217-222.
- 10 Berry, B.W., G.C. Smith and Z.L. Carpenter. 1974. Relationships of certain muscle, cartilage and bone traits to tenderness of the beef *longissimus*. J. Food Sci. 39:819-824.
- 11 Boleman, S.J., S.L. Boleman, R.K. Miller, J.F. Taylor, H.R. Cross, T.L. Wheeler, M. Koohmaraie, S.D. Shackelford, M.F. Miller, R.L. West, D.D. Johnson and J.W. Savell. 1997. Consumer evaluation of beef of known categories of tenderness. J. Anim. Sci. 75:1521-1524.
- 12 Boleman, S.J., S.L. Boleman, T.D. Bidner, K.W. McMillin and C.J. Monlezun. 1995. Effects of postmortem time of calcium chloride injection on beef tenderness and drip, cooking and total loss. Meat Sci. 39:35-41.
- 13 Bouton, P.E., P.V. Harris, J.J. Macfarlane and J.M. O'Shea. 1977a. Effect of pressure treatments on the mechanical properties of pre- and post-rigor meat. Meat Sci. 1:307-318.
- 14 Bouton, P.E., A.L. Ford, P.V. Harris, J.J. Macfarlane and J.M. O'Shea. 1977b. Pressure-heat treatment of postrigor muscle: Effects on tenderness. J. Food Sci. 42:132-135.
- 15 Bowling, R.A., T.R. Dutson, G.C. Smith and J.W. Savell. 1987. Effects of cryogenic chilling on beef carcass grade, shrinkage and palatability characteristics. Meat Sci. 21:67-72.

16 Bratcher, C.L., D.D. Johnson, R.C. Littell and B.L. Gwartnery. 2005. The effects of quality grade, aging and location within muscle on Warner-Bratzler shear force in beef muscles of locomotion. Meat Sci. 70:279-284.

- 17 Burke, R.M. and F.J. Monahan. 2003. The tenderization of shin beef using a citrus juice marinade. Meat Sci. 63:161-168.
- 18 Cannell, R.C., K.E. Belk, J.D. Tatum and G.C. Smith. 2000. A comparison of Expert USDA Quality Grades, the RMS-Canadian Vision System and the Hunter/CSU BeefCAM for sorting beef carcasses into expected-palatability groups. Mimeograph Report. Meat Science Program, Department of Animal Sciences, Colorado State University, Fort Collins, CO. pp. 1-8.
- 19 Cannell, R.C., K.E. Belk, C.D. Bunting, J.D. Tatum and G.C. Smith. 1997. Ability of the HunterLab Color Vision System to augment grading accuracy and to predict tenderness of beef. Proc. Recipr. Meat Conf. 50:158(Abstr.).
- 20 Carr, M.A., K.L. Crockett, C.B. Ramsey and M.F. Miller. 2004. Consumer acceptance of calcium chloride-marinated top loin steaks. J. Anim. Sci. 82:1471-1474.
- 21 Choat, W.T., J.A. Paterson, B.M. Rainey, M.C. King, G.C. Smith, K.E. Belk and R.J. Lipsey. 2006. The effects of cattle sex on carcass characteristics and *longissimus* muscle palatability. J. Anim. Sci. 84:1820-1826.
- 22 Claus, J.R., C.J. Ludwig, H. Wang and N.G. Marriott. 1993. Selected skeletal alteration to improve beef tenderness. Proc. Recipr. Meat Conf. 46:71 (Abstr.).
- 23 Cundiff, L.V. and K.E. Gregory. 1994. Effect of biological type and breed on beef quality. Research reports from the U.S. Meat Animal Research Center, Clay Center, NE.
- 24 Davis, G.W., G.C. Smith and Z.L. Carpenter. 1977. Effect of blade tenderization on storage-life, retail caselife and palatability of beef. J. Food Sci. 42:330-337.
- 25 Davis, K.A., D.L. Huffman and J.C. Cordray. 1975. Effect of postmortem treatments on quality of forage fed beef. J. Anim. Sci. 40:167(Abstr.).
- 26 Dikeman, M.E., E.J. Pollak, Z. Zhang, D.W. Moser, C.A. Gill and E.A. Dressler. 2005. Phenotypic ranges and relationships among carcass and meat palatability traits for fourteen cattle breeds, and heritabilities and expected progeny differences for Warner-Bratzler shear force in three cattle breeds. J. Anim. Sci. 83:2461-2467.
- 27 Dikeman, M.E., M.C. Hunt, P.B. Addis, H.J. Schoenbeck, M. Pullen, E. Katsandis and E.J. Yancey. 2003. Effects of postexsanguination vascular infusion of cattle with a solution of saccharides, sodium chloride, and phosphates or with calcium chloride on quality and sensory traits of steaks and ground beef. J. Anim. Sci. 81:156-166.
- 28 Diles, J.J.B., M.F. Miller and B.L. Owen. 1994. Calcium chloride concentration, injection time and aging period effects on tenderness, sensory and retail color attributes of loin steaks from mature cows. J. Anim. Sci. 72:2017-2021.
- 29 Dolezal, H.G. 2002. Overview of in-plant interventions and strategies. Proc. Beef Palatability Enhancement Workshop (Calgary, Alberta, Canada). pp. 1-7.

- 30 Dolezal, H.G., G.C. Smith, J.W. Savell and Z.L. Carpenter. 1982. Comparison of subcutaneous fat thickness, marbling and quality grade for predicting palatability of beef. J. Food Sci. 47:397-401.
- 31 Eastridge, J.S., M.B. Solomon, R.L. West and C.C. Chase. 2000. Tenderizing meat from Brahman cattle: Hydrodynamic pressure process and within-muscle effects for bottom round. J. Anim. Sci. 78(Suppl. 1):161(Abstr.).
- 32 Eilers, J.D., J.D. Tatum, J.B. Morgan and G.C. Smith. 1996. Modification of early-postmortem muscle pH and use of postmortem aging to improve beef tenderness. J. Anim. Sci. 74:790-798.
- 33 Eilers, J.D., J.B. Morgan, A.M. Martin, R.K. Miller, D.S. Hale, G.R. Acuff and J.W. Savell. 1994. Evaluation of calcium chloride and lactic acid injection on chemical, microbiological and descriptive attributes of mature cow beef. Meat Sci. 38:443-451.
- 34 Everts, A., D. Wulf and R. Maddock. 2007. Consumer ratings of pH-enhanced meat. 2007 Plant Operations Issue, The National Provisioner, pp. 38-40.
- 35 Farouk, M.M. and J.F. Price. 1994. The effect of post-exsanguination infusion on the composition, exudation, color and post-mortem metabolic changes in lamb. Meat Sci. 38:477-496.
- 36 Farouk, M.M., J.F. Price, A.M. Salih and R.J. Burnett. 1992a. The effect of postexsanguination infusion of beef on composition, tenderness and functional properties. J. Anim. Sci. 70:2773-2778.
- 37 Farouk, M.M., J.F. Price and A.M. Salih. 1992b. Post-exsanguination infusion of ovine carcasses; Effect on tenderness indicators and muscle microstructure. J. Food Sci. 57:1311-1315.
- 38 Ferguson, D., J. Thompson and R. Polkinghorne. 1999. Meat Standards Australia. A PACCP based beef grading scheme for consumers. Proc. International Congr. Meat Sci. Technol. 45:16-18.
- 39 Fields, P.A., Z.L. Carpenter and G.C. Smith. 1976. Effects of elevated temperature conditioning on youthful and mature beef carcasses. J. Anim. Sci. 42:72-83.
- 40 Foegeding, E.A. and D.K. Larrick. 1986. Tenderization of beef with bacterial collagenase. Meat Sci. 18:201-210.
- 41 George, M.H., J.D. Tatum, K.E. Belk and G.C. Smith. 1999. An audit of retail beef loin steak tenderness conducted in eight U.S. cities. J. Anim. Sci. 77:1735-1741.
- 42 George-Evins, C.D., J.A. Unruh, J.L. Marsden and C.L. Kastner. 2000a. Effects of quality grade, aging period, blade tenderization and degree of doneness on tenderness of strip loin steaks. Cattlemen's Day 2000. Report of Progress 850. Kansas State University, Manhattan, KS. pp. 127-130.
- 43 George-Evins, C.D., J.A. Unruh, J.L. Marsden and C.L. Kastner. 2000b. A survey on the use of blade tenderizers by beef fabrication plants. Cattlemen's Day 2000. Report of Progress 850. Kansas State University, Manhattan, KS. pp. 119-120.
- 44 Glover, E.E., E.D. Aberle, V.E. Sweat, F.J. Babel and M.D. Judge. 1977. Effect of chilling temperature on postmortem changes, microbial load and tenderness in beef. J. Food Sci. 42:1500-1503.

45 Grimes, L.M., G.K. Naganathan, J. Subbiah and C.R. Calkins. 2007. Hyperspectral imaging: A non-invasive technique to predict beef tenderness. 2007 Beef Cattle Report, University of Nebraska— Lincoln. MP90:97-99.

- 46 Gruber, S.L., J.D. Tatum, J.A. Scanga, P.L. Chapman, G.C. Smith and K.E. Belk. 2006. Effects of postmortem aging and USDA quality grade on Warner-Bratzler shear force values of seventeen individual beef muscles. J. Anim. Sci. 84:3387-3396.
- 47 Hale, D.S. 2002. Palatability of ribeye steaks from Kane Packing Company. Mimeograph Report. Texas Agricultural Extension Service, Texas A&M University, College Station, TX. pp. 1-9.
- 48 Hammling, A.E. and C.R. Calkins. 2007a. Enhancement of beef chuck and round muscles with ammonium hydroxide. 2007 Beef Cattle Report, University of Nebraska—Lincoln. MP90:91.
- 49 Hammling, A.E. and C.R. Calkins. 2007b. Effects of aging on beef chuck and round muscles enhanced with ammonium hydroxide and salt. 2007 Beef Cattle Report, University of Nebraska – Lincoln. MP90:92-93.
- 50 Hayward, L.H., M.C. Hunt, C.L. Kastner and D.H. Kropf. 1980. Blade tenderization effects of beef *longissimus* sensory and Instron textural measurements. J. Food Sci. 45:925-930 & 935.
- 51 Heller, C.E., J.A. Scanga, J.N. Sofos, K.E. Belk, W. Warren-Serna, G.R. Bellinger, R.T. Bacon, M.L. Rossman and G.C. Smith. 2007. Decontamination of beef subprimal cuts intended for blade-tenderization or moisture-enhancement. J. Food Prot. 70:1174-1180.
- 52 Herring, H.K., R.G. Cassens and E.J. Briskey. 1965. Further studies on bovine muscle tenderness as influenced by carcass position, sarcomere length and fiber diameter. J. Food Sci. 30:1049-1054.
- 53 Hostetler, R.L. and W.A. Landmann. 1968. Photomicrographic studies of dynamic changes in muscle fiber fragments. 1. Effect of various heat treatments on length, width and birefringence. J. Food Sci. 33:468-470.
- 54 Hostetler, R.L., Z.L. Carpenter, G.C. Smith and T.R. Dutson. 1975. Comparison of postmortem treatments for improving the tenderness of beef. J. Food Sci. 40:223-226.
- 55 Hostetler, R.L., B.A. Link, W.A. Landmann and H.A. Fitzhugh, Jr. 1973. Effects of carcass suspension method on sensory panel scores for some major bovine muscles. J. Food Sci. 38:264-267.
- 56 Hostetler, R.L., B.A. Link, W.A. Landman and H.A. Fitzhugh, Jr. 1972. Effect of carcass suspension on sarcomere length and shear force of some major bovine muscles. J. Food Sci. 37:132-136.
- 57 Hostetler, R.L., W.A. Landman, B.A. Link and H.A. Fitzhugh, Jr. 1970. Influence of carcass position during rigor mortis on tenderness of beef muscles: Comparison of two treatments. J. Anim. Sci. 31:47-50.
- 58 Huffhines, C.P., G.C. Ledall, J.E. Cannon, J.D. Tatum, T.G. Field, M.A. Head, J.B. Morgan and G.C. Smith. 1993. Carcass characteristics and cooked-steak palatability of straightbred Hereford steers and heifers and Hereford crossbred steers. CSU Beef Program Report 1993:145-152. Colorado State University, Fort Collins, CO.
- 59 Huffman, D.L. 1974. An evaluation of the Tenderometer for measuring beef tenderness. J. Anim. Sci. 38:287-294.

- 60 Huffman, K.L., M.F. Miller, L.C. Hoover, C.K. Wu, H.C. Brittin and C.B. Ramsey. 1996. Effect of beef tenderness on consumer satisfaction with steaks consumed in the home and restaurant. J. Anim. Sci. 74:91-97.
- 61 Huffman, D.L., A.Z. Palmer, J.W. Carpenter, D.D. Hargrove and M. Koger. 1967. Effect of breeding, level of feeding and antemortem injection of papain on the tenderness of weanling calves. J. Anim. Sci. 26:290-293.
- 62 Hwang, I.H., C.E. Devine and D.L. Hopkins. 2003. The biochemical and physical effects of electrical stimulation on beef and sheep meat tenderness. Meat Sci. 65:677-691.
- 63 Ilian, M.A., J.D. Morton, M.P. Kent, C.E. LeCouteur, J. Hickford, R. Cowley and R. Bickerstaffe. 2001. Intermuscular variation in tenderness: Association with ubiquitous and musclespecific calpains. J. Anim. Sci. 79:122-132.
- 64 Janz, J.A.M., J.L. Aalhus, M.E.R. Dugan and M.A. Price. 2006. A mapping method for the description of Warner-Bratzler shear force gradients in beef *longissimus thoracis et lumborum* and *semitendinosus*. Meat Sci. 72:79-90.
- 65 Jones, B.K. and J.D. Tatum. 1994. Predictors of beef tenderness among carcasses produced under commercial conditions. J. Anim. Sci. 72:1492-1501.
- 66 Joseph, R.L. 1996. Very fast chilling of beef and tenderness—A report from an EU concerted action. Meat Sci. 43:S217-S227.
- 67 Kang, C.K. and E.E. Rice. 1970. Degradation of various meat fractions by tenderizing enzymes. J. Food Sci. 35:563-577.
- 68 Kennick, W.H., E.A. Elgasim, Z.A. Holmes and P.F. Meyer. 1980. The effect of pressurization of pre-rigor muscle on postrigor meat characteristics. Meat Sci. 4:33-40.
- 69 Koohmaraie, M., G. Whipple and J.D. Crouse. 1990. Acceleration of postmortem tenderization in lamb and Brahman-cross beef carcasses through infusion of calcium chloride. J. Anim. Sci. 68:1278-1283.
- **70** Kropf, D.H. and R.L. Graf. 1959. The effect of grade, weight and class of beef carcasses upon certain chemical and sensory evaluations of beef quality. Food Technol. 13:719-721.
- 71 Lansdell, J.L., M.F. Miller, T.L. Wheeler, M. Koohmaraie and C.B. Ramsey. 1995. Postmortem injection of calcium chloride effects on beef quality traits. J. Anim. Sci. 73:1735-1740.
- 72 Lawrence, T.E., M.E. Dikeman, M.C. Hunt, C.L. Kastner and D.E. Johnson. 2004. Effects of enhancing beef *longiosimus* with phosphate plus salt, or calcium lactate plus non-phosphate water binders plus rosemary extract. Meat Sci. 67:129-137.
- 73 Lawrie, R.A. 1998. The Eating Quality of Meat. <u>In</u>: Lawrie's Meat Science, 6th Ed., Technomic Publishing Company, Lancaster, UK.
- 74 Li, C.B., Y.J. Chen, X.L. Xu, M. Huang, T.J. Hu and G.H. Zhou. 2006. Effects of low-voltage electrical stimulation and rapid chilling on meat quality characteristics of Chinese Yellow crossbred bulls. Meat Sci. 72:9-17.
- 75 Lochner, J.V., R.G. Kauffman and B.B. Marsh. 1980. Early postmortem cooling rate and beef tenderness. Meat Sci. 4:227-241.

- 76 Locker, R.H. and C.J. Hagyard. 1963. A cold shortening effect in beef muscles. J. Sci. Food. Agri. 14:787-793.
- 77 Ludwig, C.J., J.R. Claus, N.G. Marriott, J. Johnson and H. Wang. 1997. Skeletal alteration to improve beef *longiosimus* muscle tenderness. J. Anim. Sci. 75:2404-2410.
- 78 Lusk, J.L. and T.C. Schroeder. 2002. Framing effects and procedural invariance evidence from incentive compatible auctions and choice experiments. Working paper. Mississippi State University, Starkville, MS.
- 79 Lusk, J.L., J.A. Fox, T.C. Schroeder, J. Mintert and M. Koohmaraie. 2001. In-store valuation of steak tenderness. Am. J. Agric. Econ. 83:539-550.
- 80 Machlik, S.M. and H.N. Draudt. 1963. The effect of heating time and temperature on the shear of beef *semitendinosus* muscle. J. Food Sci. 28:711-718.
- 81 Macfarlane, J.J. 1973. Pre-rigor pressurization of muscle: Effects on pH, shear value and taste panel assessment. J. Food Sci. 38:294-298.
- 82 Macfarlane, J.J. and I.J. McKenzie. 1976. Pressure-induced solubilization of myofibrillar proteins. J. Food Sci. 41:1442-1446.
- 83 Marsh, B.B. and N.G. Leet. 1966. Studies in meat tenderness. III. The effects of cold shortening on tenderness. J. Food Sci. 31:450-459.
- 84 Marsh, B.B., J.V. Lochner, G. Takahashi and D.D. Kragness. 1980. Effects of early post mortem pH and temperature on beef tenderness. Meat Sci. 5:479-483.
- 85 McGee, M.R., K.L. Henry, J.C. Brooks, F.K. Ray and J.B. Morgan. 2003. Injection of sodium chloride, sodium tripolyphosphate, and sodium lactate improves Warner-Bratzler shear and sensory characteristics of pre-cooked inside round roasts. Meat Sci. 64:273-277.
- 86 McIntosh, E.N. 1967. Effects of post-mortem aging and enzyme tenderizers on mucoprotein of bovine skeletal muscle. J. Food Sci. 32:210-213.
- 87 McIntosh, E.N. and A.F. Carlin. 1963. The effect of papain preparations on beef skeletal proteins. J. Food Sci. 28:283-285.
- 88 McKeith, F.K., G.C. Smith, J.W. Savell, T.R. Dutson, Z.L. Carpenter and D.R. Hammons. 1981a. Effects of certain electrical stimulation parameters on quality and palatability of beef. J. Food Sci. 46:13-18.
- 89 McKeith, F.K., J.W. Savell and G.C. Smith. 1981b. Tenderness improvement of the major muscles of the beef carcass by electrical stimulation. J. Food Sci. 46:1774-1776.
- 90 Mies, P.D., K.E. Belk, G.C. Smith and J.D. Tatum. 1998. Effects of postmortem aging on beef tenderness and aging guidelines to maximize tenderness of different beef subprimal cuts. White Paper for the National Cattlemen's Beef Association. Department of Animal Sciences, Colorado State University, Fort Collins, CO. pp. 1-28.
- 91 Miller, M.F., M.A. Carr, C.B. Ramsey, K.L. Crockett and L.C. Hoover. 2001. Consumer thresholds for establishing the value of beef tenderness. J. Anim. Sci. 79:3062-3068.

- 92 Miller, M.F., K.L. Huffman, S.G. Gilbert, L. Hamman and C.B. Ramsey. 1995. Retail consumer acceptance of beef tenderized with calcium chloride. J. Anim. Sci. 73:2308-2314.
- 93 Miller, M.F., G.W. Davis, S.C. Seideman, C.B. Ramsey and T.L. Rolan. 1988. Effects of papain, ficin and spleen enzymes on textural, visual, cooking and sensory properties of beef bullock restructured steaks. J. Food Qual. 11:321-330.
- 94 Moran, T. and E.C. Smith. 1929. Post-mortem changes in animal tissues, the conditioning or ripening of beef. Food Invest. Board, Special Report 26. His Majesty's Stationery Office, London, England.
- 95 Morgan, J.B. 1992. Tenderness problems and potential solutions. In Improving the consistency and competitiveness of beef—The Final Report of the National Beef Quality Audit—1991 (Smith *et al.*, 1992). pp. 180-187.
- 96 Morgan, J.B., G.C. Smith, K.E. Belk, S.W. Neel, J.A. Sherbeck, S.K. Fitzgerald, C.C. Kukay and W. Radakovich. 1994. International Beef Quality Audit--Executive Summary. US Meat Export Federation, National Cattlemen's Association, USDA Agricultural Marketing Service, and Colorado State University, Fort Collins, CO. pp. 1-10.
- 97 Morgan, J.B., R.K. Miller, F.M. Mendez, D.S. Hale and J.W. Savell. 1991. Using calcium chloride injection to improve tenderness of beef from mature cows. J. Anim. Sci. 69:4469-4476.
- 98 NCA. 1994. National Beef Tenderness Conference, Executive Summary. National Cattlemen's Association, Englewood, CO.
- 99 Neely, T.R., C.L. Lorenzen, R.K. Miller, J.D. Tatum, J.W. Wise, J.F. Taylor, M.J. Buyck, J.O. Reagan and J.W. Savell. 1998. Beef customer satisfaction: Role of cut, USDA quality grade, and city on in-home consumer ratings. J. Anim. Sci. 76:1027-1033.
- 100 O'Connor, S.F., J.D. Tatum, R.D. Green and G.C. Smith. 1996. Identification of "Genetic Critical Control Points" for improving beef tenderness. Phase II. Final Report to the National Cattlemen's Association. Department of Animal Sciences, Colorado State University, Fort Collins, CO.
- 101 Oklahoma State University. 2003. Prediction of beef tenderness from spectral reflectance. Final Report to National Cattlemen's Beef Association by the Meat Science Group, Department of Animal Science, Stillwater, OK. pp. 1-34.
- 102 Orts, F.A., G.C. Smith and R.L. Hostetler. 1971. Texas A&M "Tenderstretch." Bulletin L-1003. Texas A&M University, Texas Agri. Ext. Serv., College Station, TX.
- 103 Park, B., Y.R. Chen, W.R. Hruschka, S.D. Shackelford and M. Koohmaraie. 1998. Near-infrared reflectance analysis for predicting beef *longissimus* tenderness. J. Anim. Sci. 76:2115-2120.
- 104 Parrish, F.C., Jr., J.A. Boles, R.E. Rust and D.G. Olson. 1991. Dry and wet aging effects on palatability attributes of beef loin and rib steaks from three quality grades. J. Food Sci. 56:601-603.
- 105 Parrish, F.C., Jr., R.B. Young, B.E. Miner and L.D. Anderson. 1973. Effect of postmortem conditions on certain chemical, morphological and organoleptic properties of bovine muscle. J. Food Sci. 38:690-695.
- 106 Phoya, R.K.D. and P.A. Will. 1986. The influence of hot-boning and delay chilling on tenderness of mature cow carcasses hung by the obturator foramen. J. Food Qual. 9:67-75.

- 107 Platter, W.J., J.D. Tatum, K.E. Belk, S.R. Koontz, P.L. Chapman and G.C. Smith. 2005. Effects of marbling and shear force on consumers' willingness to pay for beef strip loin steaks. J. Anim. Sci. 83:890-899.
- 108 Platter, W.J., J.D. Tatum, K.E. Belk, J.A. Scanga and G.C. Smith. 2003a. Effects of repetitive use of hormonal implants on beef carcass quality, tenderness and consumer ratings of beef palatability. J. Anim. Sci. 81:984-996.
- 109 Platter, W.J., J.D. Tatum, K.E. Belk, P.L. Chapman, J.A. Scanga and G.C. Smith. 2003b. Relationships of consumer sensory ratings, marbling score, and shear force value to consumer acceptance of beef strip loin steaks. J. Anim. Sci. 81:2741-2750.
- 110 Rhee, M.S., T.L. Wheeler, S.D. Shackelford and M. Koohmaraie. 2004. Variation in palatability and biochemical traits within and among eleven beef muscles. J. Anim. Sci. 82:534-550.
- 111 Ritchey, S.J. and R.L. Hostetler. 1965. The effect of small temperature changes on two beef muscles as determined by panel scores and shear force values. Food Technol. 19:1275-1278.
- 112 Robinson, H.E. and P.A. Goeser. 1962. Enzymatic tenderization of meat. J. Home Econ. 54:195-199.
- 113 Roeber, D.L. and R.C. Cannell. 1998. Preliminary results of tests of electrical stimulation of beef carcasses. Mimeograph Report. Meat Science Program, Department of Animal Sciences, Colorado State University, Fort Collins, CO. pp. 1-4.
- 114 Roeber, D.L., R.C. Cannell, K.E. Belk, J.D. Tatum and G.C. Smith. 2000. Effects of a unique application of electrical stimulation on tenderness, color and quality attributes of the beef *longis-simus muscle*. J. Anim. Sci. 78:1504-1509.
- 115 Roen, S. 2004. Five year, checkoff funded carcass merit project. Western Livestock Journal (June Issue). pp. 18-21.
- 116 Savell, J.W. 1982. Electrical stimulation: An overview of the worldwide science and technology associated with its use to improve meat quality and palatability. Proc. International Symposium Meat Sci. Technol. (Lincoln, NE). pp. 79-89.
- 117 Savell, J.W., S.L. Mueller and B.E. Baird. 2005. Review: The chilling of carcasses. Meat Sci. 70:449-459.
- 118 Savell, J.W., T.R. Dutson, G.C. Smith and Z.L. Carpenter. 1978. Structural changes in electrically stimulated beef muscle. J. Food Sci. 43:1606-1609.
- 119 Savell, J.W., G.C. Smith and Z.L. Carpenter. 1977a. Blade tenderization of four muscles from three weight-grade groups of beef. J. Food Sci. 42:866-870.
- 120 Savell, J.W., G.C. Smith, T.R. Dutson, Z.L. Carpenter and D.A. Suter. 1977b. Effect of electrical stimulation on palatability of beef, lamb and goat meat. J. Food Sci. 42:702-705.
- 121 Scanga, J.A., R.J. Delmore, Jr., R.P. Ames, K.E. Belk, J.D. Tatum and G.C. Smith. 2000. Palatability of beef steaks marinated with solutions of calcium chloride, phosphate and (or) beef flavoring. Meat Sci. 55:397-401.
- 122 Schwartz, W.C. and R.W. Mandigo. 1974. Effects of conveyor speed on mechanical tenderization of beef inside rounds. J. Anim. Sci. 39:174(Abstr.).

- 123 Seideman, S.C., G.C. Smith, Z.L. Carpenter and W.H. Marshall. 1977. Blade tenderization of beef *psoas major* and *semitendinosus* muscles. J. Food Sci. 42:1510-1512.
- 124 Shackelford, S.D., T.L. Wheeler and M. Koohmaraie. 2005. On-line classification of U.S. Select beef carcasses for *longiosimus* tenderness using visible and near-infrared reflectance spectroscopy. Meat Sci. 69:409-415.
- 125 Shackelford, S.D., T.L. Wheeler, M.K. Meade, J.O. Reagan, B.L. Byrnes and M. Koohmaraie. 2001. Consumer impressions of Tender Select Beef. J. Anim. Sci. 79:2605-2614.
- 126 Shackelford, S.D., T.L. Wheeler and M. Koohmaraie. 1999. Tenderness classification of beef. II. Design and analysis of a system to measure beef *longissimus* shear force under commercial processing conditions. J. Anim. Sci. 77:1474-1481.
- 127 Shanks, B.C., D.M. Wulf, B.J. Reuter and R.J. Maddock. 2002. Increasing tenderness of beef round and sirloin muscles through prerigor skeletal separations. J. Anim. Sci. 80:123-128.
- 128 Sherbeck, J.A., J.D. Tatum, T.G. Field, J.B. Morgan and G.C. Smith. 1996. Effect of phenotypic expression of Brahman breeding on marbling and tenderness traits. J. Anim. Sci. 74:304-309.
- 129 Sherbeck, J.A., J.D. Tatum, T.G. Field, J.B. Morgan and G.C. Smith. 1995. Feedlot performance, carcass traits and palatability traits of Hereford and Hereford X Brahman steers. J. Anim. Sci. 73:3613-3620.
- 130 Smith, G., J. Savell, B. Morgan, T. Lawrence, K. Belk, T. Field, L. Garcia, D. Griffin, D. Hale, T. Hoffman, J. Scanga, D. Tatum, D. VanOverbeke, K. Voges, R. Ruppert, G. Cowman, J. Braly and J. Reagan. 2006. National Beef Quality Audit—2005: A New Benchmark for the U.S. Beef Industry; "Staying On Track." Final Report to the National Cattlemen's Beef Association (Centennial, CO). Prepared by Colorado State University (Fort Collins, CO), Texas A&M University (College Station, TX), Oklahoma State University (Stillwater, OK) and West Texas A&M University (Canyon, TX).
- 131 Smith, G.C., J.W. Savell, H.R. Cross, Z.L. Carpenter, C.E. Murphey, G.W. Davis, H.C. Abraham, F.C. Parrish, Jr. and B.W. Berry. 1987. Relationship of USDA quality grades to palatability of cooked beef. J. Food Qual. 10:269-286.
- 132 Smith, G.C., Z.L. Carpenter, H.R. Cross, C.E. Murphey, H.C. Abraham, J.W. Savell, G.W. Davis, B.W. Berry and F.C. Parrish, Jr. 1984. Relationship of USDA marbling scores to palatability of cooked beef. J. Food Qual. 7:289-308.
- 133 Smith, G.C., H.R. Cross, Z.L. Carpenter, C.E. Murphey, J.W. Savell, H.C. Abraham and G.W. Davis. 1982. Relationship of USDA maturity groups to palatability of cooked beef. J. Food Sci. 47:1100-1107.
- 134 Smith, G.C., J.W. Savell, T.R. Dutson, R.L. Hostetler, R.N. Terrell, C.E. Murphey and Z.L. Carpenter. 1980. Effects of electrical stimulation on beef, pork, lamb and goat meat. Proc. European Meat Research Workers Conf. 26:2, H-5.
- 135 Smith, G.C., S.C. Seideman and Z.L. Carpenter. 1979a. Blade tenderization effects on cooking and palatability characteristics of steaks from bullock and cow carcasses. J. Food Protection. 42:563-566.

- 136 Smith, G.C., T.G. Jambers, Z.L. Carpenter, T.R. Dutson, R.L. Hostetler and W.M. Oliver. 1979b. Increasing the tenderness of forage-fed beef. J. Anim. Sci. 49:1207-1218.
- 137 Smith, M.E., C.L. Kastner, M.C. Hunt, D.H. Kropf and D.M. Allen. 1979. Elevated conditioning temperature effects on beef carcasses from four nutritional regimes. J. Food Sci. 44:158-163.
- 138 Smith, G.C., G.R. Culp and Z.L. Carpenter. 1978. Postmortem aging of beef carcasses. J. Food Sci. 43:823-826.
- 139 Smith, G.C., R.L. West, R.H. Rea and Z.L. Carpenter. 1973. Increasing the tenderness of bullock beef by use of antemortem enzyme injection. J. Food Sci. 38:182-183.
- 140 Smith, G.C., T.C. Arango and Z.L. Carpenter. 1971. Effects of physical and mechanical treatments on the tenderness of the beef *longissimus*. J. Food Sci. 36:445-449.
- 141 Smulders, F.J.M., F. Toldra, J. Flores and M. Prieto. 1992. New technologies for meat and meat products. Audet Tijdschriften, Utrecht, The Netherlands. pp. 182-188.
- 142 Solomon, M.B., J.B. Long, J.S. Eastridge, H. Zuckerman and B.W. Berry. 1997a. New technology to instantaneously tenderize meat. Proc. Recipr. Meat Conf. 50:165-166(Abstr.).
- 143 Solomon, M.B., J.B. Long and J.S. Eastridge. 1997b. The Hydrodyne – A new process to improve beef tenderness. J. Anim. Sci. 75:1534-1537.
- 144 Stiffler, D.M., C.L. Griffin, C.E. Murphey, G.C. Smith and J.W. Savell. 1985. Characterization of cutability and palatability attributes among different slaughter groups of beef cattle. Meat Sci. 13:167-183.
- 145 Stiffler, D.M., J.W. Savell, G.C. Smith, T.R. Dutson and Z.L. Carpenter. 1982. Electrical stimulation: Purpose, application and results. Bulletin B-1375. Texas Agri. Extension Service, Texas A&M University, College Station, TX.
- 146 Swatland, H.J., J.C. Brooks and M.F. Miller. 1998. Possibilities for predicting taste and tenderness of broiled beef steaks using an optical-electromechanical probe. Meat Sci. 50:1-12.
- 147 Tatum, J.D., G.C. Smith and K.E. Belk. 2000. New approaches for improving tenderness, quality and consistency of beef. J. Anim. Sci. Available at *http://www.asas.org/jas/symposia/proceedings.*
- 148 Tatum, J.D., K.E. Belk, M.H. George and G.C. Smith. 1999a. Identification of quality management practices to reduce the incidence of retail beef tenderness problems: Development and evaluation of a prototype quality system to produce tender beef. J. Anim. Sci. 77:2112-2118.
- 149 Tatum, J.D., D.J. Vote, W.J. Platter, G.R. Schmidt, K.E. Belk, J.A. Scanga and G.C. Smith. 1999b. Procedures for "enhancing" beef. Final Report to the ConAgra Corporation, Meat Science Program, Department of Animal Sciences, Colorado State University, Fort Collins, CO. pp. 1-18.
- 150 Tatum, J.D., M.H. George, K.E. Belk and G.C. Smith. 1998. An overview of a TQM approach for improving beef tenderness. Mimeograph Report. Meat Science Program, Department of Animal Sciences, Colorado State University, Fort Collins, CO. pp. 1-6.

151 Tatum, J.D., M.H. George, K.E. Belk and G.C. Smith. 1997. Development of a Palatability Assurance Critical Control Points (PACCP) model to reduce the incidence of beef palatability problems. Final Report to the National Cattlemen's Beef Association. Department of Animal Sciences, Colorado State University, Fort Collins, CO.

- 152 Tatum, J.D., G.C. Smith and Z.L. Carpenter. 1982. Interrelationships between marbling, subcutaneous fat thickness and cooked beef palatability. J. Anim. Sci. 54:777-784.
- 153 Tatum, J.D., G.C. Smith and Z.L. Carpenter. 1978. Blade tenderization of steer, cow and bull beef. J. Food Sci. 43:819-822.
- 154 Taylor, R.G., G.H. Geesink, V.F. Thompson, M. Koohmaraie and D.E. Goll. 1995. Is Z-disk degradation responsible for postmortem tenderization. J. Anim. Sci. 73:1351-1367.
- 155 Van Moeseke, W., S. De Smet, E. Claeys and D. Demeyer. 2001. Very fast chilling of beef: Effects on meat quality. Meat Sci. 59:31-37.
- 156 Vote, D.J. 2003. Instrument grading of beef. Ph.D. Dissertation. Meat Science Program, Department of Animal Sciences, Colorado State University, Fort Collins, CO. pp. 1-68.
- 157 Vote, D.J., K.E. Belk, J.D. Tatum, J.A. Scanga and G.C. Smith. 2003. Online prediction of beef tenderness using a computer vision system equipped with a BeefCam module. J. Anim. Sci. 81:457-465.
- 158 Vote, D.J., W.J. Platter, J.D. Tatum, G.R. Schmidt, K.E. Belk, G.C. Smith and N.C. Speer. 2000. Injection of beef strip loins with solutions containing sodium tripolyphosphate, sodium lactate and sodium chloride to enhance palatability. J. Anim. Sci. 78:952-957.
- 159 Wang, H., J.R. Claus and N.G. Marriott. 1996. Prerigor treatment and endpoint temperature effects on U.S. Choice beef tenderness. J. Muscle Foods. 7:45-54.
- 160 Wang, H., J.R. Claus and N.G. Marriott. 1994. Selected skeletal alterations to improve tenderness of beef round muscles. J. Muscle Foods 5:137-147.
- 161 Wang, H., C.E. Weir, M.L. Birkner and B. Ginger. 1958. Studies on enzymatic tenderization of meat. III. Histological and panel analyses of enzyme preparations from three distinct sources. Food Research 23:423-431.
- 162 Wang, H., C.E. Weir, M. Birkner and B. Ginger. 1957. The influence of enzyme tenderizers on the structure and tenderness of beef. Proc. Meat Research Conf. 9:69-82.
- 163 Warren, K.E. and C.L. Kastner. 1992. A comparison of dry-aged and vacuum-aged beef strip loins. J. Muscle Foods 3:151-158.
- 164 Weatherly, B.H., C.L. Lorenzen and J.W. Savell. 1998. Determining optimal aging times for beef subprimals. J. Anim. Sci. 76(Suppl. 1):598 (Abstr.).
- 165 Wheeler, T.L., D. Vote, J.M. Leheska, S.D. Shackelford, K.E. Belk, D.M. Wulf, B.L. Gwartney and M. Koohmaraie. 2002. The efficacy of three objective systems for identifying beef cuts that can be guaranteed tender. J. Anim. Sci. 80:3315-3327.
- 166 Wheeler, T.H., S.D. Shackelford and M. Koohmaraie. 1999. Tenderness classification of beef. IV. Effect of USDA quality grade on the palatability of "tender" beef *longissimus* when cooked well done. J. Anim. Sci. 77:882-888.

- 167 Wheeler, T.L., M. Koohmaraie and S.D. Shackelford. 1994. Reducing inconsistent beef tenderness with calcium-activated tenderization. Proc. Meat Ind. Research Conf. pp. 119-130.
- 168 Wheeler, T.L., M. Koohmaraie, J.L. Lansdell, G.R. Siragusa and M.F. Miller. 1993. Effects of postmortem injection time, injection level and concentration of calcium chloride on beef quality traits. J. Anim. Sci. 71:2965-2974.
- 169 Wheeler, T.L., M. Koohmaraie, and J.D. Crouse. 1991. Effects of calcium chloride injection and hot boning on the tenderness of round muscles. J. Anim. Sci. 69:4871-4875.
- 170 Whipple, G., M. Koohmaraie, M.E. Dikeman and J.D. Crouse. 1990. Effects of high-temperature conditioning on enzymatic activity and tenderness of *Bos indicus longiosimus* muscle. J. Anim. Sci. 68:3654-3662.
- 171 Wulf, D. and R. Maddock. 2007. Consumer palatability of BPI-enhanced steaks. 2007 Plant Operations Issue, The National Provisioner, pp. 33-36.
- 172 Wulf, D.M. and J.K. Page. 2000. Using measurements of muscle color, pH, and electrical impedance to augment the current USDA beef quality grading standards and improve the accuracy and precision of sorting carcasses into palatability groups. J. Anim. Sci. 78:2595-2607.
- 173 Wulf, D.M., S.F. O'Connor, J.D. Tatum and G.C. Smith. 1997. Using objective measures of muscle color to predict beef *longissimus* tenderness. J. Anim. Sci. 75:684-692.
- 174 Wyle, A.M. 2000. An evaluation of the palatability attributes of six beef product lines and the effectiveness of using the HunterLab BeefCAM SystemTM to predict beef palatability. M.S. Thesis. Department of Animal Sciences, Colorado State University, Fort Collins, CO. pp. 1-60.
- 175 Wyle, A.M., D.J. Vote, D.L. Roeber, R.C. Cannell, K.E. Belk, J.A. Scanga, M. Goldberg, J.D. Tatum and G.C. Smith. 2003. Effective-ness of SmartMV prototype BeefCam System to sort beef carcasses into expected palatability groups. J. Anim. Sci. 81:441-448.
- 176 Wyle, A.M., R.C. Cannell, K.E. Belk, M. Goldberg, R. Riffle and G.C. Smith. 1998. An evaluation of the portable HunterLab Video Imaging System (BeefCAMTM) as a tool to predict tenderness of steaks from beef carcasses using objective measures of lean and fat color. Final Report to the National Cattlemen's Beef Association. Department of Animal Sciences, Colorado State University, Fort Collins, CO.
- 177 Yancey, E.J., M.E. Dikeman, P.B. Addis, E. Katsanidis and M. Pullen. 2002a. Effects of vascular infusion with a solution of saccharides, sodium chloride, and phosphates with or without vitamin C on carcass traits, Warner-Bratzler shear force, flavor-profile and descriptive-attribute characteristics of steaks and ground beef from Charolais cattle. Meat Sci. 60:341-347.
- 178 Yancey, E.J., M.E. Dikeman, P.B. Addis, E. Katsanidis and M. Pullen. 2002b. Effects of vascular infusion with a solution of saccharides; sodium chloride; phosphates; and vitamins C, E, or both on carcass traits, Warner-Bratzler shear force, and palatability traits of steaks and ground beef. J. Anim. Sci. 80:1904-1910.
- 179 Zuckerman, H., B.W. Berry, J.S. Eastridge and M.B. Solomon. 2002. Shear force mapping: A tool for tenderness measurement. J. Muscle Foods 13:1-12.



For more information contact: CENTER FOR RESEARCH & KNOWLEDGE MANAGEMENT NATIONAL CATTLEMEN'S BEEF ASSOCIATION 9110 E. NICHOLS AVE. • SUITE 300 CENTENNIAL, CO 80112 303-694-0305 www.beefresearch.org

> COPYRIGHT©2008 CATTLEMEN'S BEEF BOARD ALL RIGHTS RESERVED. PRINTED IN U.S.A. 1-2008 4,000 ITEM #12813

